

## Fact sheet

2023

### **ACTIVITIES OF THE GROUP**

The Auto Partner S.A. Group is one of the largest importers and distributors of car parts for light commercial vehicles, vans and motorcycles in Poland. The Auto Partner Group operates as a sales platform providing mainly electronic sales, and a logistics platform managing just-in-time deliveries of spare parts to geographically dispersed customers, mainly repair shops and automotive retailers.

The Auto Partner Group sells on the Polish market and for export, which in 2023 accounted for 50% of total revenue.

Recognising the growing importance of repair shops, the Auto Partner Group has developed a wide range of solutions supporting this market segment, including a strategic programme that aims at creating a chain of several hundred repair shops in Poland under the **Maxserwis** brand, which currently comprises 500 independent repair shops.

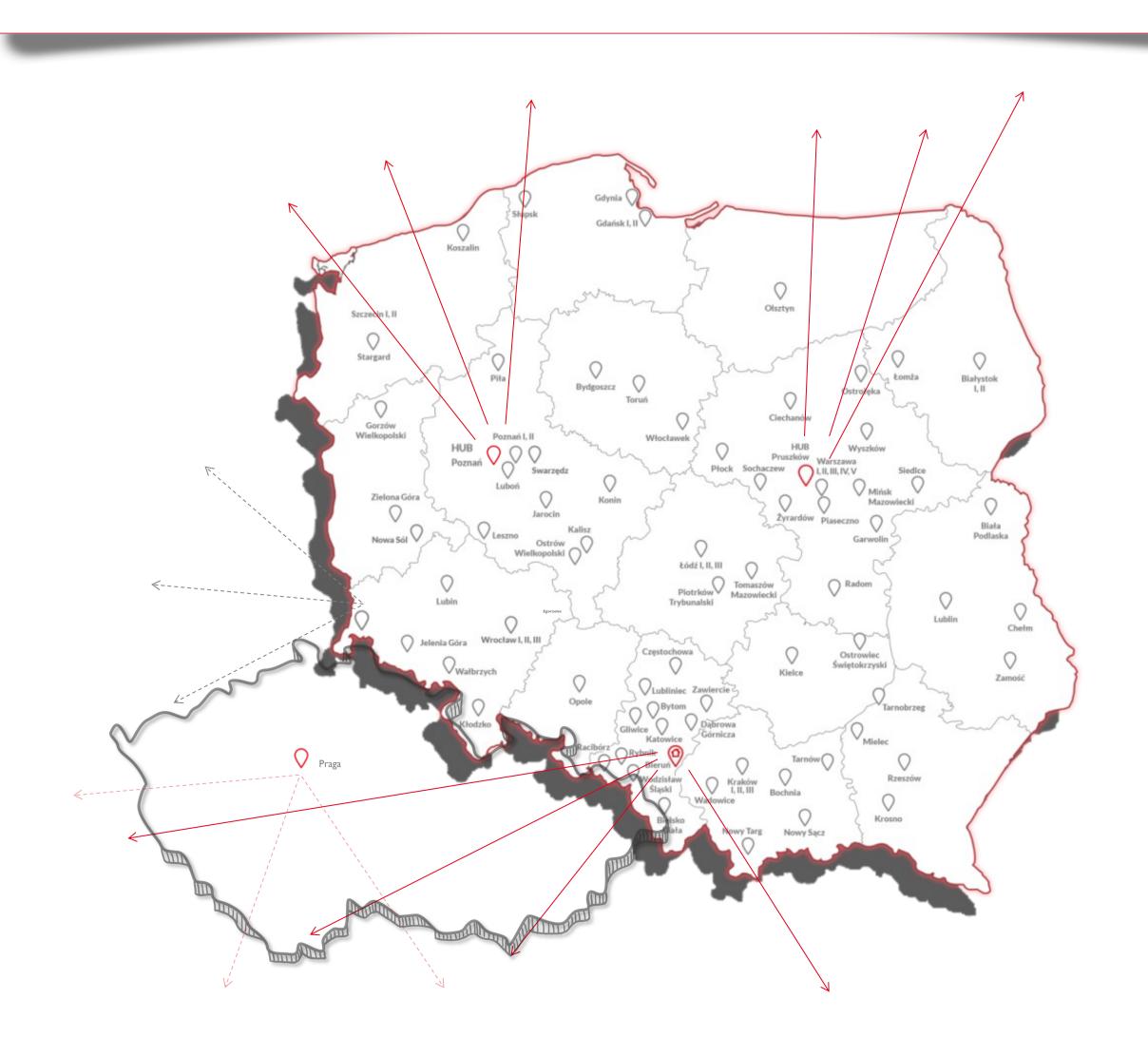
#### **SALES IN 2018-2023** 1 409.6 Local sales ■ Foreign sales 1 409.6 1 034.5 1 425.1 707.1 569.3 1 425.1 1 227.5 385.2 963.3 910.1 769.8 2019 2021 2022 2023 2018 2020

#### LOGISTICS FACILITIES

Auto Partner is supported by integrated IT tools managing the whole supply network and logistic infrastructure (total warehouse space of the Group about 160,00 m<sup>2)</sup>, consisting of:

- modern logistics and distribution centre in Bieruń with an area of about 52,000 m<sup>2</sup>, logistics and distribution centre in Pruszków with an area of about 12,500 m<sup>2</sup>, and hub in Poznań of about 13,500 m<sup>2</sup>
- warehouse in Mysłowice about **24,000** m<sup>2</sup>
- warehouse in Prague 600 m<sup>2</sup>
- chain of 116 branch offices with additional warehouse space of about  $57,000 \ \text{m}^2$
- local warehouse in two branches in Prague (Czech Republic) 1,200 m<sup>2</sup>
- distribution network enabling deliveries directly to customers 3-5 times a day.

#### THE GROUP'S SALES NETWORK



#### **OVER 30 MARKETS OF THE GROUP'S OPERATIONS**



#### STRATEGIC GOALS OF THE GROUP

- Further increase in the scale of operations
  - Further product diversification
    - Further increase in profitability
      - Expansion of sales on foreign markets

#### PRODUCT PORTFOLIO

The Auto Partner Group cooperates with over 350 suppliers of aftermarket spare parts and global OEM distributors. The group's product portfolio consists of over 250,000 references, which translates into over 8.5 million spare parts in the central warehouse and 15.5 million in all branch offices across Poland. The group is the only distributor in Poland of NK, ALCO, Quaro RYMEC, ROOKS, Triscan, Unior, Stabilus and Bovez products, which it offers in all assortment groups. Auto Partner also has its own brand, including maXgear, offering products from 80 assortment groups. Auto Partner belongs to the international purchasing group GlobalOne, made up of leading international players on the aftermarket.

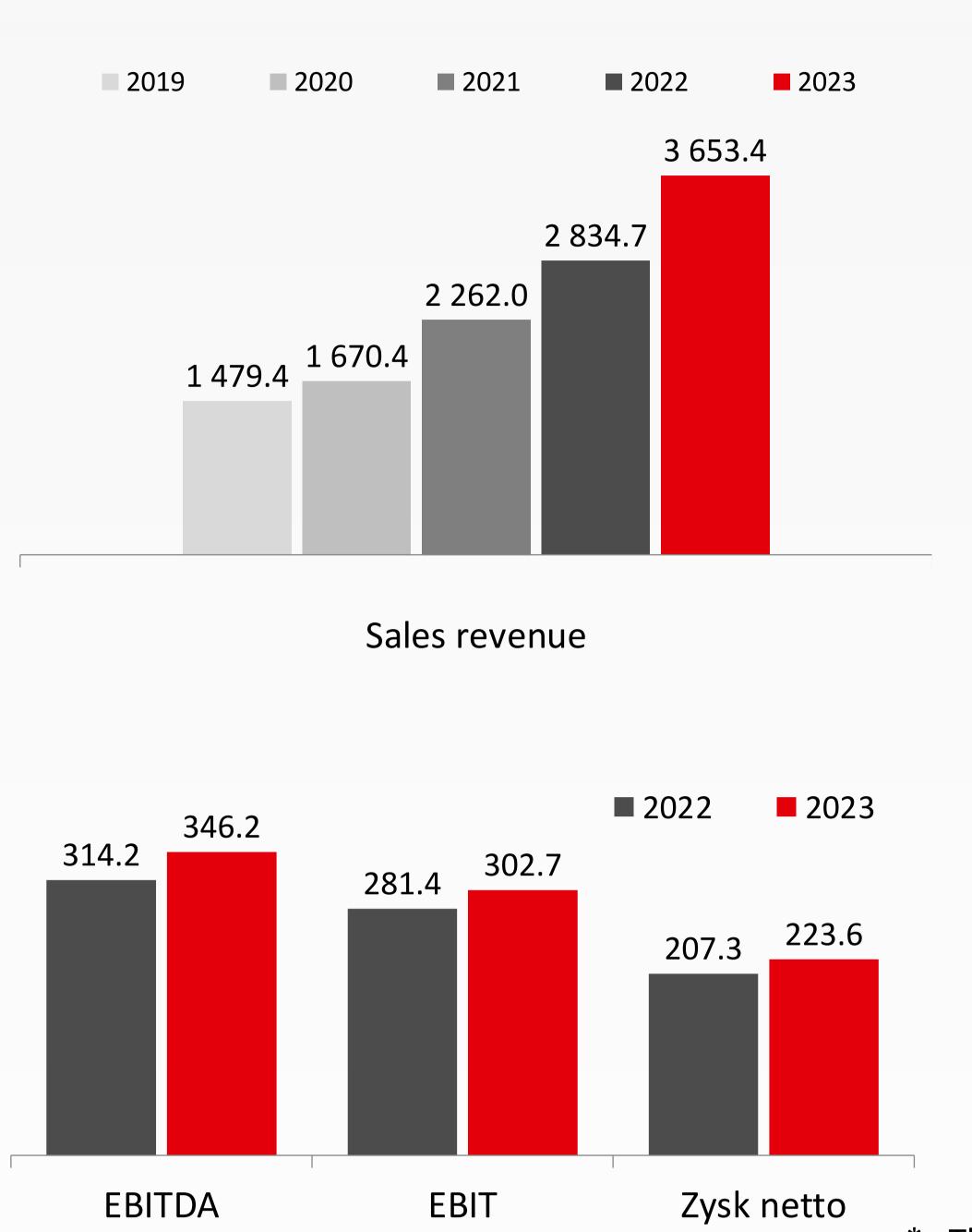




## Fact sheet

2023

#### SELECTED FINANCIAL DATA OF THE GROUP



| in million PLN            | 2023        | 2022        | 2021        | 2020        | 2019        |
|---------------------------|-------------|-------------|-------------|-------------|-------------|
| Net profit on sales       | 3,653,384   | 2,834,701   | 2,262,018   | 1,670,441   | 1,479,373   |
| Change y/y                | +29%        | +25%        | +35%        | +13%        | +28%        |
| Gross profit on sales     | 989,879     | 847,012     | 657,614     | 476,879     | 386,900     |
| Change y/y                | +17%        | +29%        | +38%        | +23%        | +26%        |
| Gross margin on sales (%) | 27.1        | 29.9        | 29.1        | 28.6        | 26.2        |
| EBITDA                    | 346,228     | 314,218     | 265,187     | 173,787     | 103,859     |
| Change y/y                | +10%        | +18%        | +53%        | +67%        | +16%        |
| EBITDA margin (%)         | 9.5         | 11.1        | 11.7        | 10.4        | 7.0         |
| EBIT                      | 302,724     | 281,369     | 239,010     | 150,282     | 83,775      |
| Change y/y                | +8%         | +18%        | +59%        | +79%        | +1%         |
| EBIT margin (%)           | 8.3         | 9.9         | 10.6        | 9.0         | 5.7         |
| Net profit                | 223,586     | 207,268     | 186,024     | 110,982     | 58,714      |
| Change y/y                | +8%         | +68%        | +68%        | +89%        | 0%          |
| Net margin (%)            | 6.1         | 7.3         | 8.2         | 6.6         | 4.0         |
| Assets                    | 1,793,923   | 1,570,282   | 1,202,770   | 791,552     | 748,609     |
| Equity                    | 1,046,192   | 842,824     | 655,496     | 482,927     | 372,197     |
| Number of shares*         | 130,620,000 | 130,620,000 | 130,620,000 | 130,620,000 | 130,620,000 |
| Earnings per share        | 1.71        | 1.59        | 1.42        | 0.85        | 0.45        |
| ROE**                     | 23.7%       | 27.7%       | 32.7%       | 25.9%       | 17.1%       |

- \* The company has been listed on the Warsaw Stock Exchange since 6 June 2016.
- \*\* The group defines and calculates ROE as net profit for a given period divided by the average equity balance (calculated as the arithmetic mean of equity as at the end of the previous period and as at the end of the reporting period).

# **39.8%** Others SHAREHOLDING STRUCTURE 43.6% Turzyńska Fundacja Rodzinna

SHAREHOLDING STRUCTURE

| Shareholder   | Number of shares | Capital | Number of votes |
|---|------------------|---------|-----------------|
| Turzyńska Fundacja Rodzinna (entity controlled by Aleksander Górecki) | 56,944,758       | 43.6%   | 43.6%           |
| Nationale Nederlanden Powszechne Towarzystwo Emerytalne S.A.          | 13,062,403       | 10.0%   | 10.0%           |
| Otwarty Fundusz Emerytalny "Złota Jesień" (OFE PZU)                   | 8,617,124        | 6.6%    | 6.6%            |
| Others  | 51,995,715       | 39.8%   | 39.8%           |
| Total   | 130,620 000      | 100.00% | 100.00%         |

In million PLN 4Q 2023 4Q 2022 Net profit on sales 921,925 736,967 **Gross profit on sales** 224,186 245,608 Gross margin on sales (%) 30.4 26.6 **EBITDA** 77,615 78,355 EBITDA margin (%) 8.4 10.6 **EBIT** 65,736 69,209 EBIT margin (%) 9.4 7.1 Net profit 50,767 50,764 Net margin (%) 5.5 6.9 1,570,282 1,793,923 **Assets** (December 31, 2023) (December 31, 2022) 1,046,192 842,824 **Equity** (December 31, 2023) (December 31, 2022) **Number of shares** 130,620,000 130,620,000

| Shareholder   | Number of shares | Capital | Number of votes |
|---|------------------|---------|-----------------|
| Turzyńska Fundacja Rodzinna (entity controlled by Aleksander Górecki) | 56,944,758       | 43.6%   | 43.6%           |
| Nationale Nederlanden Powszechne Towarzystwo Emerytalne S.A.          | 13,062,403       | 10.0%   | 10.0%           |
| Otwarty Fundusz Emerytalny "Złota Jesień" (OFE PZU)                   | 8,617,124        | 6.6%    | 6.6%            |
| Others  | 51,995,715       | 39.8%   | 39.8%           |
| Total   | 130.620 000      | 100.00% | 100.00%         |



The company has been listed on the Warsaw Stock Exchange since 6 June 2016.

**6.6%** OFE PZU


**Number of shares**: 130,620,000

10.0% Nationale Nederlanden PTU

Market cap: PLN 3,291.62 million (as at 11 April 2024)

Indexes: WIG-MOTO, mWIG40, mWIG40TR, WIG-POLAND, WIG, WIG140, WIG-ESG, CEEplus

Ticker: APR



#### **Disclaimer**

This study was prepared for informational purposes only. It does not constitute an advertisement for or an offer of securities in public trading. It was compiled from sources of information that Auto Partner S.A. considers reliable and accurate, however there is no guarantee that they are exhaustive and fully reflect the facts. This study may contain forward-looking statements that represent an investment risk or a source of uncertainty, and they may differ significantly from actual results. Auto Partner S.A. is not responsible for the effects of decisions made based on this study. Responsibility remains with the user of the study only.

(entity controlled by Aleksander

Górecki)